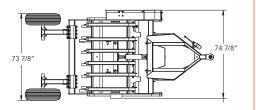
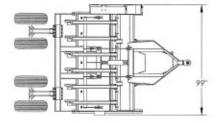
## Mechanical Specifications

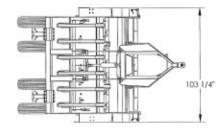
5' Orchard Shredder Single End Drive



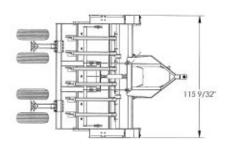
### 7' Orchard Shredder Single End Drive



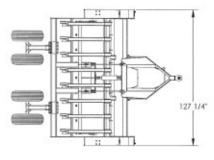
## 7' Orchard Shredder Dual End Drive



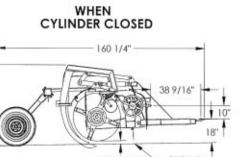
### 8' Orchard Shredder Dual End Drive



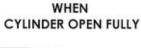
### 9' Orchard Shredder Dual End Drive

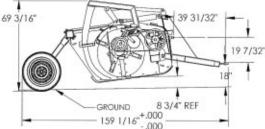


#### **OPERATING CLEARANCE**



#### **OPERATING CLEARANCE**





# STEWARDS FOR AG ENVIRONMENTS

# Orchard Vineyard Shredder







## Balzer's Orchard and Vineyard Shredder Pull-type end drive chopper shredder



### **Features**







200 H.P. Gear Box

Belt Box

Dual Wheel







Greese Bank

Hydraulic Cylinder Height Adjustment

10" dia. Drum & Side Knives



Heavy Duty Rake





Swivel Hitch

Rake Transport Mode

### **Standard Features**

- 200 H.P. Gearbox (2 year full and 5 year prorated warranty)
- 540 R.P.M. input gear box speed with 1 3/8" tractor end PTO
- Heavy duty CONSTANT VELOCITY PTO with Over-running clutch
- 3 Groove banded belts with oversized 10" spring tension belt tightener
- Dual end drive on 8' units and larger. Single end drive on 7' units and smaller.
- 1/4" Steel hood
- 3/8" Steel end plates
- 7" x 5" x 1/4" front tube and 5" x 5" x 1/4" rear tube for frame durability
- Two (2) Dual wheel assemblies with adjustable spacing
- One (1) hydraulic cylinder with stop for height adjustment
- Four (4) New 9.5L15 Implement Tires
- One 10" Super duty dynamically balanced rotors with knives
- 5/8" thick knife mount steel
- 1460 R.P.M. rotor speed (TIP SPEED is 163 MPH)
- 2 3/16" U.S. Rotor bearings
- "U" Joints in drive line
- External grease bank
- Knife Mounting: 5/8" x 3" bolt/lock nut with single bushing
- Large/Long 2.1 lbs. Double edge Side Knives
- 2 replaceable Re-cutter bars improves shredding
- Heavy duty Rake (tooth height 0 9.5 inches)
- Skid plates
- Steel deflector shields w/ Enclosed Mounting Ends- reduces sticking
- Jack stand
- RED in color

### 7' Pull Type Single End Drive





and Dependable



Model	Size	Description	Knives/Qty	Weight	Wheels
OIS5PT	5'	Pull Type <b>Single</b> End Drive	Side/36	-	2
OIS7PT	7'	Pull Type <b>Single</b> End Drive	Side/48	4,558 lbs.	4
OIS8PT	8'	Pull Type <b>Dual</b> End Drive	Side/54	5,209 lbs.	4
OIS9PT	9'	Pull Type Single End Drive	Side/60	5,860 lbs.	4

Other sizes available - please call our plant 800-795-8551